Capillary-driven flow induced by a stepped perturbation atop a viscous film

Thomas Salez,^{1,a)} Joshua D. McGraw,² Oliver Bäumchen,² Kari Dalnoki-Veress,² and Elie Raphaël¹ ¹Laboratoire de Physico-Chimie Théorique, UMR CNRS Gulliver 7083, ESPCI, Paris, France ²Department of Physics and Astronomy, Brockhouse Institute for Materials Research, McMaster University, Hamilton, Canada

(Received 18 July 2012; accepted 17 September 2012; published online 26 October 2012)

Thin viscous liquid films driven by capillarity are well described in the lubrication theory through the thin film equation. In this article, we present an analytical solution of this equation for a particular initial profile: a stepped perturbation. This initial condition allows a linearization of the problem making it amenable to Fourier analysis. The solution is obtained and characterized. As for a temperature step in the heat equation, self-similarity of the first kind of the full evolution is demonstrated and a long-term expression for the excess free energy is derived. In addition, hydrodynamical fields are described. The solution is then compared to experimental profiles from a model system: a polystyrene nanostep above the glass transition temperature which flows due to capillarity. The excellent agreement enables a precise measurement of the capillary velocity for this polymeric liquid, without involving any numerical simulation. More generally, as these results hold for any viscous system driven by capillarity, the present solution may provide a useful tool in hydrodynamics of thin viscous films. © 2012 American Institute of Physics. [http://dx.doi.org/10.1063/1.4763569]

I. INTRODUCTION

Micro- and nanofilms are of tremendous importance in a variety of scientific fields,^{1–3} such as polymer physics, physiology, biophysics, micro-electronics, surface chemistry, thermodynamics, or hydrodynamics. For instance, they are involved in modern mechanical and optical engineering processes, through lubrication, paints, and coating. Gaining a complete understanding of these systems is a key step towards the development of molecular electronics, biomimetics, superadhesion, and self-cleaning surfaces.

Thin films furthermore remain of fundamental interest in physics and mathematics, as they raise important questions that are still unsolved. The example of polymer systems, which we will preferentially refer to throughout the present article, is enlightening on this very point. As far as rheology of ultra-thin polymer films is concerned, when the height of the film is comparable to the characteristic size of the macromolecule, scaling arguments have been proposed for the effective viscosity.⁴ Several of the recent experimental results that have been obtained motivate the desire for a fundamental understanding of polymers in confinement. Examples are the enhancement of the effective mobility in the liquid⁵ and glassy state,⁶ and long-term relaxation of bulk viscosity.⁷ The modification of polymeric conformations⁸ and interchain entanglements^{9,10} near surfaces, and in confined geometries,¹¹ have been studied in detail. Surface instabilities and pattern formation have been explored as well.^{12–14} Moreover, the role of film preparation has been investigated^{15,16} but remains complex, as pointed out in the particular case of the glass transition temperature.^{17,18}

The systems discussed above are often well described by the lubrication theory through capillarydriven thin film equations.^{1,2} However, due to their high orders and nonlinearities, these particular

^{a)}Electronic mail: thomas.salez@gmail.com.

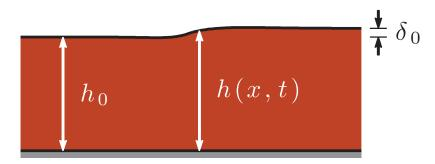


FIG. 1. A schematic showing the capillary levelling of an initially stepped perturbation with amplitude δ_0 atop a thin viscous film of height h_0 . The vertical profile h(x, t) of the free surface depends only on the horizontal coordinate x and time t.

equations have not yet been solved analytically. Nevertheless, the reader will find details on the mathematical advances in recent reviews.^{19,20} In addition, we point out the fact that thin film equations have been solved numerically in various configurations.^{21,22}

In the present communication, we address the analytical problem of a *stepped perturbation* atop a flat film (shown schematically in Fig. 1) which is infinite in the two horizontal dimensions. The interest in this system is twofold. First, it is physically relevant since it is inspired by experiment.^{23,24} Second, it is mathematically interesting since the smallness of the step in comparison to the underlying film height allows one to linearize the thin film equation and solve it through Fourier analysis, as for the heat equation.²⁵

This study is divided into three parts. In the first one, we recall the main ingredients of the physical model, including the general nonlinear thin film equation for two-dimensional capillarydriven flows. In the second part, we explicitly consider the stepped perturbation, for which we obtain and characterize the linear solution. Finally, in the third part, we compare the theoretical results to experiments performed on a polystyrene (PS) *stepped film* above the glass transition temperature.

II. PHYSICAL FRAMEWORK

In this section, we describe the physical model that is considered. After justifying the main assumptions and giving the boundary conditions for the flow, we derive the general nonlinear thin film equation in two dimensions.

A. Assumptions

We consider the example of PS nanofilms above their glass transition temperature $T_{\rm g} \sim 100$ °C, since this experimental system will be compared to the theory in Sec. IV. We thus have the following typical parameters:^{26–28} vertical height $h_0 \sim 1 \ \mu$ m, dynamical viscosity $\eta \sim 1$ MPas, molecular weight $M_{\rm w} \sim 15$ kg mol⁻¹, surface tension $\gamma \sim 30$ mN m⁻¹, density $\rho \sim 1$ g cm⁻³, and shear modulus $G \sim 1$ MPa. Extension to any thin viscous fluid is straightforward by using the corresponding relevant orders of magnitude.

Let us first estimate the typical spreading capillary velocity v_c , Reynolds number Re, capillary length l_c , and Maxwell viscoelastic time τ_M ,

$$v_{\rm c} = \frac{\gamma}{\eta} \sim 2 \,\mu {\rm m}\,{\rm min}^{-1},\tag{1a}$$

$$\operatorname{Re} = \frac{h_0 \rho v_c}{\eta} \ll 1,$$
(1b)

$$l_{\rm c} = \sqrt{\frac{\gamma}{\rho g}} \sim 2 \,\,{\rm mm} \gg h, \tag{1c}$$

$$\tau_{\rm M} = \frac{\eta}{G} \sim 1 \, \rm s. \tag{1d}$$

102111-3 Salez et al.

From these orders of magnitude, and since we typically observe slow evolution of the profiles over several minutes,^{23,24} we can make the following assumptions: we have an incompressible flow of a highly viscous Newtonian fluid, where gravity,²⁹ disjoining pressure,³⁰ and inertia are negligible. Therefore, this flow is well described by the Stokes equation

$$\nabla P = \eta \Delta \mathbf{v},\tag{2}$$

combined with the incompressibility condition

$$\nabla \cdot \mathbf{v} = 0,\tag{3}$$

where *P* and **v** are the local pressure and velocity fields in the liquid. In addition, we assume that the profile slopes remain small in comparison to 1, which is an ingredient of the lubrication approximation. Finally, we take γ and η as homogeneous and constant. Note that the case of inhomogeneous surface tension is considered in Refs. 1 and 2 and that we neglect confinement effects^{4–6} since the film height is still large in comparison with the size of the macromolecule, typically ~10 nm for the considered molecular weight.

B. Vertical boundary conditions

We consider the case of no shear at the liquid-air interface

$$\partial_z \mathbf{v}|_{z=h} = \mathbf{0},\tag{4}$$

where z is the vertical coordinate. In addition, we assume no slip at the substrate

$$v_{\parallel}|_{z=0} = 0, (5)$$

with v_{\parallel} the component of the velocity parallel to the liquid-substrate interface.

C. Thin film equation

In addition to the assumptions and the vertical boundary conditions presented in the previous parts, we assume a spatial invariance along one horizontal direction y. We then have a pure twodimensional problem. Therefore, the height of the free surface is given by h(x, t), where x is the relevant horizontal direction and t the time. The local pressure field is a priori given by P(x, z, t). According to the lubrication approximation, we can neglect the vertical velocity with respect to the horizontal one and write: $\mathbf{v} = v(x, z, t) \mathbf{e}_x$, where \mathbf{e}_x is the horizontal basis vector. Then, we project and integrate Eq. (2), using Eqs. (3)–(5), and we find

$$\partial_z P = 0, \tag{6}$$

the local pressure field P(x, t) is thus invariant in the vertical direction, and

$$v(x, z, t) = \frac{1}{2\eta} (z^2 - 2hz) \,\partial_x P, \tag{7}$$

which corresponds to the usual parabolic Poiseuille flow. Volume conservation requires that

$$\partial_t h + \partial_x \int_0^h dz \ v = 0.$$
(8)

Finally, because the pressure does not depend on z (see Eq. (6)), it can be evaluated at the free surface through the Young-Laplace equation. Since the lubrication approximation implies small curvatures, the pressure satisfies

$$P - P_0 \approx -\gamma \partial_r^2 h, \tag{9}$$

where P_0 is the atmospheric pressure. Thus, combining Eqs. (7)–(9), we get

$$\partial_t h + \frac{\gamma}{3\eta} \partial_x \left(h^3 \partial_x^3 h \right) = 0,$$
 (10)

which is known^{1,2,15,21,31} as the capillary-driven thin film equation.

102111-4 Salez et al.

III. STEPPED PERTURBATION

In the present section, we consider an infinitesimal perturbation $\delta(x, t) \ll h_0$ of the free surface on an infinitely large and flat thin film with height h_0 (see Fig. 1). We thus linearize the thin film equation, before nondimensionalizing the problem and giving its general formal solution through Fourier analysis. Then, we consider a simple initial profile: a stepped film, for which we express and characterize the solution. In particular, we demonstrate self-similarity of the first kind of the full evolution and we study the long-term viscous dissipation of the excess free energy, before describing the hydrodynamical fields of the problem.

A. Linearized thin film equation

In the following, we restrict ourselves to the linearized version of the thin film equation. Setting

$$h(x,t) = h_0 + \delta(x,t),$$
 (11)

Eq. (10) becomes

$$\partial_t \delta + \frac{\gamma h_0^3}{3\eta} \partial_x^4 \delta = 0, \tag{12}$$

to first order in the perturbation. Apart from the higher order in the spatial derivative, this equation is analogous to the heat equation.²⁵

B. Nondimensionalizing

For generality, we introduce the typical height h_0 and time $t_0 = 3\eta h_0/\gamma$ of the problem, as well as the associated dimensionless variables

$$\Delta = \frac{\delta}{h_0},\tag{13a}$$

$$X = \frac{x}{h_0},\tag{13b}$$

$$T = \frac{t}{t_0}.$$
 (13c)

We nondimensionalize Eq. (10) and obtain

$$\partial_T \Delta + \partial_X^4 \Delta = 0. \tag{14}$$

C. Formal general solution

Injecting a propagating mode $e^{i(KX-\Omega T)}$, of angular frequency Ω and angular wavenumber *K*, into Eq. (14) leads to the dispersion equation

$$\Omega = -iK^4,\tag{15}$$

which implies, in particular, that spatial oscillations with small wavelengths decay in amplitude faster than those with large wavelengths. Since Eq. (14) is linear, we can write the general solution as a superposition in the Fourier basis. Using Eq. (15), it follows that

$$\Delta(X,T) = \int_{-\infty}^{+\infty} \frac{dK}{\sqrt{2\pi}} A(K) e^{-K^4 T} e^{iKX},$$
(16)

where A(K) is the spatial Fourier transform of the initial profile

$$A(K) = \int_{-\infty}^{+\infty} \frac{dX}{\sqrt{2\pi}} \,\Delta(X,0) \,\mathrm{e}^{-\mathrm{i}KX}.$$
(17)

102111-5 Salez et al.

D. Solution for a stepped initial condition

We consider now the particular ideal case where the initial profile is a step proportional to the Heaviside function Θ

$$\Delta(X,0) = \Delta_0 \,\Theta(X),\tag{18}$$

through a dimensionless amplitude $\Delta_0 = \delta_0 / h_0$.

Under the initial condition of Eq. (18), Eq. (16) becomes

$$\Delta(X,T) = \frac{\Delta_0}{2} [1 + \psi(X,T)], \qquad (19)$$

where we shifted the vertical origin and normalized the amplitude through the centered profile

$$\psi(X,T) = \int_{-\infty}^{+\infty} dK \, \frac{\mathrm{e}^{-K^4 T}}{\mathrm{i}\pi K} \mathrm{e}^{\mathrm{i}K X},\tag{20}$$

and where the dashed integral represents Cauchy's principal value.

E. Limits and symmetry

First, Eq. (20) naturally reduces to the sign function at T = 0, as required from the initial condition through Eq. (18). Second, the energy cost associated with the surface perturbation is viscously dissipated and the final equilibrium state is thus flat at finite X,

$$\lim_{T \to +\infty} \Delta(X, T) = \frac{\Delta_0}{2}.$$
(21)

Third, at finite *T*, using Cauchy's residue theorem and Jordan's lemma, and provided we can perform an inversion of limits, we obtain

$$\lim_{X \to +\infty} \Delta(X, T) = \Delta_0, \tag{22a}$$

$$\lim_{X \to -\infty} \Delta(X, T) = 0.$$
(22b)

This important result tells us that the horizontal boundary limits remain those of the initial profile all along the evolution, which stresses the fact that the boundary limits of the initial profile are crucial in defining the symmetry of the shape. Moreover, the levelling does not contaminate the infinite horizontal limits at finite time, as expected.

Finally, there is a fixed point at X = 0, along the temporal evolution

$$\Delta(0,T) = \frac{\Delta_0}{2},\tag{23}$$

which is a center of symmetry because ψ is an odd function with respect to X.

F. Self-similarity

At finite T, let us change variables through

$$X = UT^{1/4},\tag{24a}$$

$$K = \frac{Q}{T^{1/4}}.$$
(24b)

Thus, Eq. (20) becomes

$$\psi(X,T) = \chi(U), \tag{25a}$$

$$= \int_{-\infty}^{+\infty} dQ \, \frac{\mathrm{e}^{-Q^4}}{\mathrm{i}\pi Q} \mathrm{e}^{\mathrm{i}QU}. \tag{25b}$$

102111-6 Salez et al.

Therefore, with the initial profile considered, the full evolution is self-similar of the first kind:³² it depends only on the variable U and the profile satisfies the following equation:³³

$$\chi^{\prime\prime\prime\prime} = \frac{U}{4}\chi^{\prime},\tag{26}$$

whose integral has been studied in the mathematical literature.^{34,35} Once again, this equation is analogous to the one obtained with self-similar solutions in $XT^{-1/2}$ for the heat equation,²⁵ apart from the order of the derivative on the left-hand side. Note that the self-similarity introduced in Eqs. (24) and (25a) is highly dependent on Eq. (22), and thus on the boundary limits of the initial profile. Different boundary limits would lead to different forms of self-similarity.³⁶ In fact, we see through Eq. (16) that the condition for such a self-similarity of the solution is that the Fourier transform of the initial profile is positive homogeneous of degree -1,

$$A(\alpha K) = \alpha^{-1} A(K), \tag{27}$$

for $\alpha > 0$. In other words, according to Eq. (17),

$$\Delta(\alpha X, 0) = \Delta(X, 0). \tag{28}$$

Therefore, the initial profile has to be a constant function with a potential discontinuity at X = 0, i.e., the self-similarity considered can only be achieved if there is a step initially, which justifies *a posteriori* the interest of this configuration. In addition, note that these results are analogous to the ones obtained for the heat equation²⁵ with a temperature step, except for the precise time exponent which is related to the order of the spatial derivative in the governing equation. In this picture, we see that the final equilibrium state (see Eq. (21)) and fixed point (see Eq. (23)) values are unified into a single point of the self-similar profile

$$\chi(0) = 0. \tag{29}$$

Moreover, the profile is symmetric with respect to this particular central point

$$\chi(-U) = -\chi(U). \tag{30}$$

Finally, we see through Eq. (25b) that χ is proportional to the inverse Fourier transform of the function $Q \mapsto Q^{-1}e^{-Q^4}$. Therefore, the solution is

$$\chi(U) = \frac{2\Gamma(5/4)}{\pi} U F_{\alpha}(U) - \frac{\Gamma(3/4)}{12\pi} U^3 F_{\beta}(U), \qquad (31)$$

where we introduced two auxiliary functions for clarity

$$F_{\alpha}(U) = {}_{1}F_{3}\left(\left\{\frac{1}{4}\right\}, \left\{\frac{2}{4}, \frac{3}{4}, \frac{5}{4}\right\}, \left(\frac{U}{4}\right)^{4}\right),$$
(32a)

$$F_{\beta}(U) = {}_{1}F_{3}\left(\left\{\frac{3}{4}\right\}, \left\{\frac{5}{4}, \frac{6}{4}, \frac{7}{4}\right\}, \left(\frac{U}{4}\right)^{4}\right),$$
(32b)

with the definition of the (1, 3)-generalized hypergeometric function^{37,38}

$${}_{1}F_{3}(\{a\},\{b,c,d\},w) = \sum_{k\geq 0} \frac{(a)_{k}}{(b)_{k}(c)_{k}(d)_{k}} \frac{w^{k}}{k!},$$
(33)

and the Pochhammer symbol $(.)_k$ of the rising factorial. Note that the self-similar dimensionless solution in Eq. (31) is unique: it depends only on the variable U and thus not on the experimental parameters h_0 , δ_0 , γ , η , and t.

Figure 2 shows Δ/Δ_0 as a function of X for various times. As we can see, the profile flattens through time as the excess surface energy is viscously dissipated. Apart from the oscillatory behavior linked with the fourth spatial derivative of Eq. (14), this evolution is qualitatively close to the solution of the heat equation²⁵ for which the same analytical treatment would lead to the usual error function. At fixed time *T*, the spatial oscillatory behavior (see inset of Fig. 2) is qualitatively analogous to the temporal response of a damped harmonic oscillator after having switched on an external constant

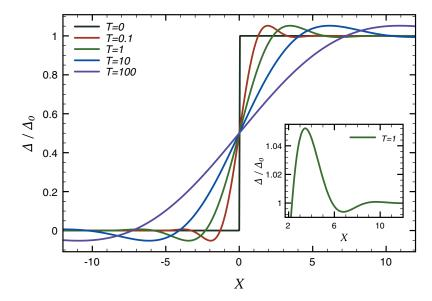


FIG. 2. Solution of Eq. (14) for a stepped initial profile (see Eq. (18)) at various dimensionless times, according to Eqs. (19), (24a), (25a), and (31). The profiles are symmetric with respect to the central fixed point, according to Eq. (30). The self-similar profile is naturally identical to the real profile at T = 1, since $\chi(U) = \psi(U, 1)$ according to Eqs. (24a) and (25a). The inset shows a zoom of the first oscillations for X > 0, in the T = 1 profile.

load, although the spectrum is different according to Eq. (20). Finally, plotting the same data with respect to the self-similar variable U, instead of variable X for a given parameter T, would allow to collapse all the data onto the $\Delta(U, 1)$ profile since $\chi(U) = \psi(U, 1)$, by construction.

G. Extrema

Let us now consider the amplitude of the oscillatory behavior. A local extremum at U_i^* of the self-similar profile is defined by $\chi'(U_i^*) = 0$. So we write

$$\int_{-\infty}^{+\infty} dQ \, \mathrm{e}^{-Q^4} \mathrm{e}^{\mathrm{i}QU_i^*} = 0.$$
 (34)

It is straightforward to see that $\chi'(-U_i^*) = 0$ as well, and that $\chi''(-U_i^*) = -\chi''(U_i^*)$. Therefore, each local maximum (minimum) has a mirror minimum (maximum), whose horizontal coordinate is symmetric with respect to U = 0. This is trivial when recalling the symmetry of the profile through Eq. (30). Interestingly, Eq. (34) implies that U_i^* is independent of Δ_0 : the amplitude of the perturbation only shifts the vertical origin and stretches vertically the self-similar function χ . This scaling invariance of the solution is not expected to hold for the general nonlinear thin film equation, due to the cubic dependency on the profile height (see Eq. (10)).

We now focus on two mirror extrema indexed by *i* and whose coordinates are: $[U_i^*, \chi(U_i^*)]$ and $[-U_i^*, \chi(-U_i^*)]$, with $U_i^* > 0$. By introducing the ratio

$$\mathcal{R} = \left| \frac{\chi(U_i^*) - \chi(+\infty)}{\chi(-U_i^*) - \chi(-\infty)} \right|,\tag{35}$$

and by invoking the symmetry of the profile through Eq. (30), we naturally get

$$\mathcal{R} = 1,\tag{36}$$

which is indeed observed in Fig. 2. An important feature is that this ratio does not depend on the amplitude of the perturbation Δ_0 . This scaling invariance of the solution does not hold for the general nonlinear thin film equation,²⁴ due to the cubic dependency on the profile height (see Eq. (10)).

102111-8 Salez et al.

H. Excess free energy

In order to characterize the relaxation to equilibrium, we study the long-term evolution of the capillary free energy (per unit length along y) in excess of the equilibrium flat profile. At large time and thus small slopes, this quantity satisfies

$$\Delta \mathcal{F} \approx \frac{\gamma}{2} \int dx \, \left(\partial_x \delta\right)^2. \tag{37}$$

Rewriting Eq. (37) in dimensionless variables through Eq. (13) gives

$$\Delta \mathcal{F} = \frac{\gamma h_0}{2} \int dX \, \left(\partial_X \Delta\right)^2. \tag{38}$$

Finally, invoking the variable U from Eq. (24a) leads to the desired long-term expression

$$\frac{\Delta \mathcal{F}}{\Delta \mathcal{F}_0} = \xi \left(\frac{\tau}{t}\right)^{1/4},\tag{39}$$

where we introduced the initial excess capillary energy $\Delta \mathcal{F}_0 = \gamma \delta_0$, and the characteristic time

$$\tau = \frac{\eta \delta_0^4}{\gamma h_0^3},\tag{40}$$

as well as a constant numerical factor

$$\xi = \frac{3^{1/4}}{8} \int dU \,\chi^{2}(U) \approx 0.16. \tag{41}$$

The final relation comes from a calculation of the integral $\int \chi'^2 \approx 1$, using Eq. (31). Although the geometrical dependencies of this result are only limits of the nonlinear case, the dependencies on material properties do hold in the nonlinear case.²⁴ This important long-term result teaches us that the surface energy is viscously dissipated with a 1/4 power-law in the inverse time, and that the initial geometry plays the crucial role of a driving amplitude.

I. Hydrodynamical fields

Using the solution obtained in Eq. (31), we now derive the expressions of the pressure and velocity fields in real variables, as well as the corresponding volumetric flow rate. As for the previous treatment of energy, using Eqs. (7), (9), (11), (13), (19), (24a), and (25a), we find

$$P(x,t) = P_0 - \chi''(U) \left(\frac{3\eta\gamma\delta_0^2}{4h_0^3 t}\right)^{1/2},$$
(42)

and

$$v(x, z, t) \approx \frac{3^{3/4}}{4} \chi'''(U) \left(\frac{\gamma \delta_0^4}{\eta h_0 t^3}\right)^{1/4} \left(\frac{2z}{h_0} - \frac{z^2}{h_0^2}\right),\tag{43}$$

to lowest order in the perturbation. In particular, the velocity at the central fixed point x = 0 satisfies

$$v_0(z,t) \approx -0.1 \left(\frac{\gamma \delta_0^4}{\eta h_0 t^3}\right)^{1/4} \left(\frac{2z}{h_0} - \frac{z^2}{h_0^2}\right),$$
(44)

where we calculated the numerical factor through Eq. (31). The minus sign is expected due to the chosen geometry (see Fig. 1). Interestingly, we see that the amplitude of the parabolic velocity profile, i.e., the surface velocity, decreases with time, viscosity and film height, and that it increases with surface tension and amplitude of the perturbation. Then, by integrating Eq. (43) over *z*, we obtain the volumetric flow rate (per unit length in the *y*-direction)

$$Q(x,t) \approx \frac{1}{2} \frac{\chi'''(U)}{3^{1/4}} \left(\frac{\gamma \delta_0^4 h_0^3}{\eta t^3}\right)^{1/4},$$
(45)

102111-9 Salez et al.

to lowest order in the perturbation. Thus, at the central fixed point x = 0, we have

$$Q_0(t) \approx -0.07 \left(\frac{\gamma \delta_0^4 h_0^3}{\eta t^3}\right)^{1/4}.$$
 (46)

The dependencies are the same as for the velocity field, except for the film height: when h_0 tends to infinity the flow diverges, as expected, whereas the velocity tends to zero.

IV. COMPARISON WITH EXPERIMENTS

In this section, we compare the analytical solution obtained in Sec. III to a model experiment:^{23,24} a PS stepped perturbation above the glass transition temperature (see Fig. 1). In particular, we fit the profiles to the solution of Eq. (31). As we finally see, this procedure enables an accurate measurement of the capillary velocity of the material.

A. Self-similarity

Knowing the profile $\delta(x, t)$ and the film height h_0 for a given experimental sequence, it is straightforward to obtain the experimental equivalents (in real variables) of Eq. (13a),

$$\Delta^{\mathrm{e}}(x,t) = \frac{\delta(x,t)}{h_0},\tag{47}$$

and of Eq. (19),

$$\psi^{e}(x,t) = 2\frac{\delta(x,t)}{\delta_{0}} - 1.$$
(48)

We checked the self-similarity by plotting the experimental profiles as a function of the real selfsimilar variable²⁴

$$u = \frac{x}{t^{1/4}}.\tag{49}$$

When doing so, the profiles at different times collapse onto a single profile

$$\psi^e(x,t) = \chi^e(u), \tag{50}$$

thus demonstrating the self-similarity of the first kind of the experimental evolution. This result appears in Fig. 3.

B. Fitting the profiles

When comparing the profiles $\chi^{e}(u)$ from the experiment (see Eq. (50)) and $\chi(U)$ from the theory (see Eq. (31)), we immediately see that a horizontal stretch factor remains due to the nondimensionalizing procedure. In fact, according to Eqs. (13), (24a), and (49), we have

$$U = \left(\frac{3\eta}{\gamma h_0^3}\right)^{1/4} u. \tag{51}$$

We thus fit all the experimental profiles $\chi^{e}(u)$ to the theoretical one $\chi(U)$ through this single free parameter. The result is plotted in Fig. 3 for various h_0 , δ_0 , and t.

The agreement is excellent and holds for height ratios up to $\delta_0/h_0 \sim 10\%$. In particular, we see that the experimental profiles plotted this way do not depend on h_0 , δ_0 , and t, as suggested by the theory. The fact that the scaled profiles are independent of the stepped film geometry confirms the uniqueness and self-similarity of the dimensionless solution. Furthermore, since we know h_0 experimentally, this single parameter fitting procedure offers a precise measurement of the capillary velocity γ/η of the material at the considered temperature. We find $\gamma/\eta = 1.5 \pm 0.1 \ \mu \text{m min}^{-1}$ at 120 °C, which compares well with the tabulated values^{26,39} through the WLF model.⁴⁰

As a final remark, we note that the initial stepped profile seems in contradiction with the lubrication approximation used in the theory. Thus, the short-term evolution of the experimental profile

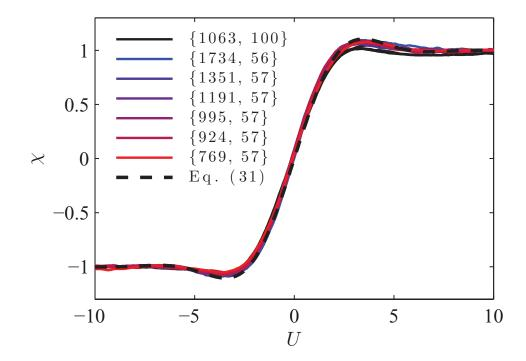


FIG. 3. Comparison between theory (see Eq. (31)) and experiments (see Eq. (50)). The experimental profiles correspond to AFM lines taken at room temperature after quenching from 120 °C. PS stepped films were prepared as detailed in Refs. 23 and 24. The experimental data represent steps with different heights { h_0 , δ_0 } in nm, as indicated. The profiles are recorded after t = 10 min of annealing; exceptions are for: {1063, 100}, where there are three profiles corresponding to t = 6, 8, and 10 min; and for {924, 57} where there are two profiles corresponding to t = 10 and 20 min. There is only one free horizontal stretching parameter in this comparison, which leads to a measurement of the capillary velocity: $\gamma/\eta = 1.5 \pm 0.1 \ \mu \text{m min}^{-1}$, according to Eq. (51).

may not be described by the theoretical solution in Eq. (31). However, as observed experimentally, the step levels due to Laplace pressure gradients and reaches small slopes on a timescale that is short in comparison to the one of all the experimental observations. Furthermore, the experimental profiles connect rapidly to the theoretical solution. Therefore, the possible temporal offset is negligible in comparison with the typical experimental times and does not reduce the precision on the capillary velocity measurement.

V. CONCLUSION

We reported on an analytical solution of the linear thin film equation for a stepped initial condition. The solution was obtained by performing Fourier analysis and involved generalized hypergeometric functions. We characterized the solution and demonstrated the self-similarity of the first kind of the full evolution. In addition, we found the origin of this symmetry in the initial profile itself. Then, using self-similarity, we derived the long-term viscous dissipation law in such a linear system. This scaling captures the relevant physical ingredients and provides a limit for the corresponding expression in the nonlinear theory. We also derived the scaling expressions for the pressure and velocity fields and for the volumetric flow rate. As far as the linearized equation is concerned, apart from the well known case of the heat equation, we suspect that hypergeometric solutions may be obtained in an identical way for higher even orders of the spatial derivative in the linear equation. However, the odd orders being free from dissipation are expected to lead to fundamentally different mathematical solutions. Finally, we compared the solution to experimental profiles obtained on polystyrene stepped films for several times, and height ratios up to ~10%. The agreement is excellent, thus demonstrating the interest of such a solution in the physics of capillary-driven thin viscous films. In particular, the fitting technique offers a precise viscometer

102111-11 Salez et al.

without invoking any numerical simulation. In the near future, these results may be extended to other initial conditions and to the first nonlinear term of the equation through perturbation theory. The goals would be to study the convergence to intermediate self-similarity and to capture the nonlinear extension of the present results in order to approach the full nonlinear solution, which is still an open analytical problem that governs a considerable number of exciting physical applications.

ACKNOWLEDGMENTS

The authors would like to thank Marco Fontelos, Anne-Laure Dalibard, and Justin Salez for useful mathematical references. They thank as well the École Normale Supérieure of Paris, the Natural Sciences and Engineering Research Council of Canada, the German Research Foundation (DFG) under Grant No. BA 3406/2, the Chaire Total-ESPCI, and the Saint Gobain Fellowship for financial support.

- ¹A. Oron, S. Davis, and S. Bankoff, "Long-scale evolution of thin liquid films," Rev. Mod. Phys. 69, 931 (1997).
- ² R. V. Craster and O. K. Matar, "Dynamics and stability of thin liquid films," Rev. Mod. Phys. 81, 1131 (2009).
- ³R. Blossey, *Thin Liquid Films* (Springer, Dordrecht, 2012).
- ⁴F. Brochard Wyart and P.-G. de Gennes, "Viscosity at small scales in polymer melts," Eur. Phys. J. E 1, 93 (2000).
- ⁵H. Bodiguel and C. Fretigny, "Reduced viscosity in thin polymer films," Phys. Rev. Lett. **97**, 266105 (2006).
- ⁶Z. Fakhraai and J. A. Forrest, "Measuring the surface dynamics of glassy polymers," Science **319**, 600 (2008).
- ⁷ D. R. Barbero and U. Steiner, "Nonequilibrium polymer rheology in spin-cast films," Phys. Rev. Lett. **102**, 248303 (2009).
- ⁸ R. L. Jones, S. K. Kumar, D. L. Ho, R. M. Briber, and T. P. Russell, "Chain conformation in ultrathin polymer films," Nature (London) 400, 146 (1999).
- ⁹ L. Si, M. V. Massa, K. Dalnoki-Veress, H. R. Brown, and R. A. L. Jones, "Chain entanglement in thin freestanding polymer films," Phys. Rev. Lett. **94**, 127801 (2005).
- ¹⁰O. Bäumchen, R. Fetzer, and K. Jacobs, "Reduced interfacial entanglement density affects the boundary conditions of polymer flow," Phys. Rev. Lett. **103**, 247801 (2009).
- ¹¹ K. Shin, S. Obukhov, J.-T. Chen, J. Huh, Y. Hwang, S. Mok, P. Dobriyal, P. Thiyagarajan, and T. Russell, "Enhanced mobility of confined polymers," Nature Mater. 6, 961 (2007).
- ¹² R. Mukherjee, A. Sharma, and U. Steiner, "Surface instability and pattern formation in thin polymer films," in *Generating Micro- and Nanopatterns on Polymeric Materials* (Wiley-VCH, Weinheim, 2011).
- ¹³ F. Closa, F. Ziebert, and E. Raphaël, "Interplay of internal stresses, electric stresses, and surface diffusion in polymer films," Phys. Rev. E 83, 051603 (2011).
- ¹⁴G. Amarandei, P. Beltrame, I. Clancy, C. O'Dwyer, A. Arshak, U. Steiner, D. Corcoran, and U. Thiele, "Pattern formation induced by an electric field in a polymer-air-polymer thin film system," Soft Matter 8, 6333 (2012).
- ¹⁵ L. E. Stillwagon and R. G. Larson, "Leveling of thin films over uneven substrates during spin coating," Phys. Fluids A 2, 1937 (1990).
- ¹⁶ A. Raegen, M. Chowdhury, C. Calers, A. Schmatulla, U. Steiner, and G. Reiter, "Aging of thin polymer films cast from a near theta solvent," Phys. Rev. Lett. 105, 227801 (2010).
- ¹⁷G. Reiter and P.-G. de Gennes, "Spin-cast, thin, glassy polymer films: Highly metastable forms of matter," Eur. Phys. J. E 6, 25 (2001).
- ¹⁸O. Bäumchen, J. D. McGraw, J. A. Forrest, and K. Dalnoki-Veress, "Reduced glass transition temperatures in thin polymer films: Surface effect or artifact?" Phys. Rev. Lett. **109**, 055701 (2012).
- ¹⁹ T. G. Myers, "Thin films with high surface tension," SIAM Rev. 40, 441 (1998).
- ²⁰L. Kondic, "Instabilities in gravity driven flow of thin fluid films," SIAM Rev. 45, 95 (2003).
- ²¹ A. Bertozzi, "The mathematics of moving contact lines in thin liquid films," Not. Am. Math. Soc. 45(6), 689 (1998).
- ²² T. Salez, J. D. McGraw, S. L. Cormier, O. Bäumchen, K. Dalnoki-Veress, and E. Raphaël, "Numerical solutions of thin film equations for polymer flows," Eur. Phys. J. E (in press).
- ²³J. D. McGraw, N. M. Jago, and K. Dalnoki-Veress, "Capillary levelling as a probe of thin film polymer rheology," Soft Matter 7, 7832 (2011).
- ²⁴ J. D. McGraw, T. Salez, O. Bäumchen, E. Raphaël, and K. Dalnoki-Veress, "Self-similarity and energy dissipation in stepped polymer films," Phys. Rev. Lett. **109**, 128303 (2012).
- ²⁵ J.-B. J. Fourier, *Théorie Analytique De La Chaleur* (Firmin Didot, père et fils, Paris, 1822).
- ²⁶ S. Wu, "Surface and interfacial tensions of polymer melts. II. Poly(methyl methacrylate), poly(n-butyl methacrylate), and polystyrene," J. Phys. Chem. 74, 632 (1970).
- ²⁷ M. Rubinstein and R. H. Colby, *Polymer Physics* (Oxford University Press, Oxford, 2003).
- ²⁸ J. Brandrup, E. H. Immergut, E. A. Grulke, A. Abe, and D. R. Bloch, *Polymer Handbook* (Wiley, Hoboken, 2005).
- ²⁹ H. Huppert, "The propagation of two-dimensional and axisymmetric viscous gravity currents over a rigid horizontal surface," J. Fluid Mech. **121**, 43 (1982).
- ³⁰ R. Seemann, S. Herminghaus, and K. Jacobs, "Dewetting patterns and molecular forces: A reconciliation," Phys. Rev. Lett. **86**, 5534 (2001).
- ³¹L. E. Stillwagon and R. G. Larson, "Fundamentals of topographic substrate levelling," J. Appl. Phys. 63, 5251 (1988).
- ³²G. I. Barenblatt, Scaling, Self-similarity, and Intermediate Asymptotics (Cambridge University Press, Cambridge, 1996).
- ³³ A. Aradian, E. Raphaël, and P.-G. de Gennes, "Marginal pinching in soap films," Europhys. Lett. 55, 834 (2001).

102111-12 Salez et al.

- ³⁴ G. W. Pfeiffer, "The oscillatory nature of the equation y''' + qy' + ry = 0," J. Differ. Equations 11, 138 (1972). ³⁵ G. W. Pfeiffer, "Asymptotic solutions of y''' + qy' + ry = 0," J. Differ. Equations 11, 145 (1972). ³⁶ S. L. Cormier, J. D. McGraw, T. Salez, E. Raphaël, and K. Dalnoki-Veress, "Beyond Tanner's law: Crossover between S. E. Conner, S. D. Neoraw, T. Salez, E. Rapher, and R. Dankar Veress, "Depond ramer's new crossov spreading regimes of a viscous droplet on an identical film," Phys. Rev. Lett. 109, 154501 (2012).
 ³⁷ I. S. Gradshteyn and I. M. Ryzhik, *Table of Integrals, Series, and Products* (Academic, Salt Lake City, 1965).
- ³⁸ M. Abramowitz and I. Stegun, *Handbook of Mathematical Functions* (Dover, Mineola, 1965).
- ³⁹ A. Bach, K. Almdal, H. K. Rasmussen, and O. Hassager, "Elongational viscosity of narrow molar mass distribution polystyrene," Macromolecules **36**, 5174 (2003). ⁴⁰ M. L. Williams, R. F. Landel, and J. D. Ferry, "The temperature dependence of relaxation mechanisms in amorphous
- polymers and other glass-forming liquids," J. Am. Chem. Soc. 77, 3701 (1955).